



Chicago ShotSpotter Review Metrics, Victims, Impact, July 4th Analysis

84% of Shooting in ShotSpotter Areas

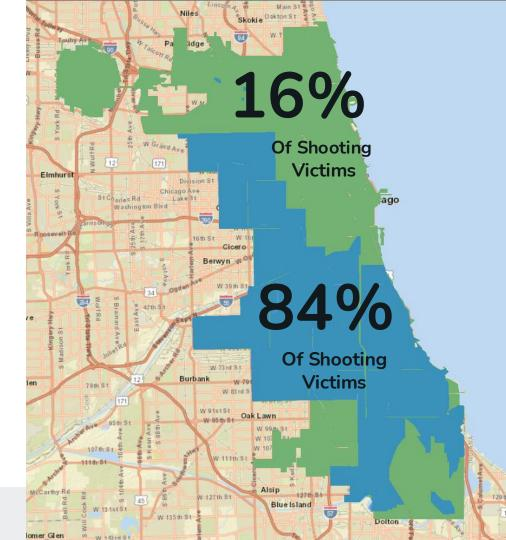
Date Range: January 1, 2024 – August 31, 2024

ShotSpotter covers 50% of the city (117 square miles), where 84% of shooting victims are located.

Source:

https://data.cityofchicago.org/Public-Safety/Violence-Reduction-Victims-of-Homicides-and-Non-Fa/gumc-mgzr/data





ShotSpotter Alerts

Date Range: July 3, 2024 – July 7, 2024

ShotSpotter in Chicago

- 12 Police Districts
- 117 sq miles

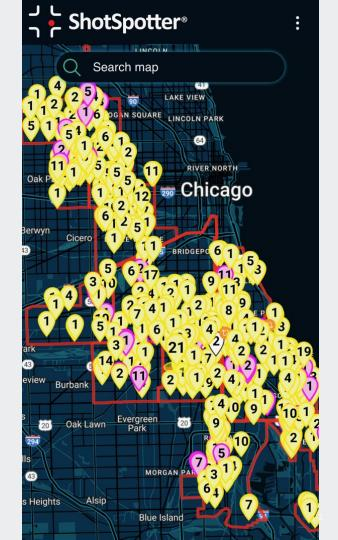
Independence Day/Weekend

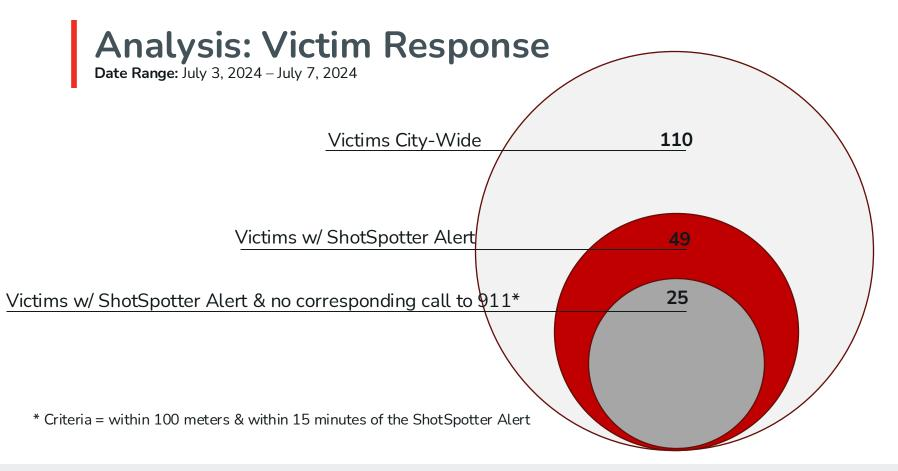
- 701 Gunfire Alerts
- 3,124 Rounds Fired

Shooting Victims

- 110 gunshot victims city-wide
- Source: Mayor's Violence Reduction website










ShotSpotter Alerts Much Faster than 911



Start

0:52

Initial
Gunfire



3:10



ShotSpotter: evidentiary and arrest impact

Date Range: July 3, 2024 - July 7, 2024

CPD responses to incidents where there was a ShotSpotter alert.

In addition to arriving on the scene where there was a shooting victim, CPD collected shell casings, seized firearms, and made arrests.

Casings Collected 1,109 Weapons Seized Arrests

Source: Chicago Police Department Data Fulfillment and Analysis Section, report dated 8/30/24



Chicago Police Dashboard – ShotSpotter Events

January 1, 2024 - August 31, 2024

January 1, 2024 - August 31, 2024

		Without a 911 Caller		With a 911 Caller	
Metric:	Totals	Qty	Percent	Qty	Percent
ShotSpotter Alerts	29,829	21,724	73%	8,105	27%
Aid Rendered to a Gunshot Victim	143	7	5%	136	95%
Shell Casings Recovered	29,214	4,961	17%	24,253	83%
Firearms Recovered	470	88	19%	382	81%
Arrests Made	451	91	20%	360	80%

Metric:	Minutes
Response Time for Shooting Incidents:	
ShotSpotter Alert (only)	11.9
Caller (only)	14.3
Metric:	Totals
SLA Performance:	
ShotSpotter Alerts	27,196
ShotSpotter Misses & Mislocates	99

99.6%

Source: ShotSpotter Events | Chicago Police Department

Performance



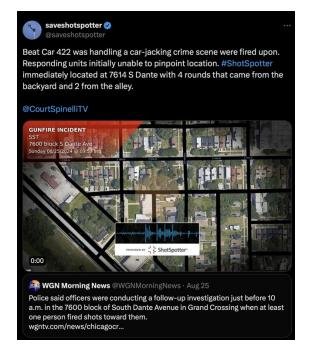
FOIA Request – ShotSpotter Events – Shooting Victims January 1, 2023 – July 31, 2024

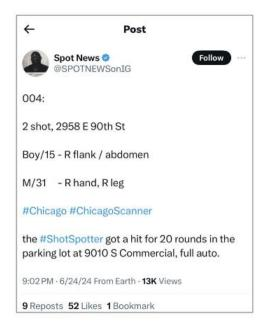
2023 Shooting Victims	Fatal	Non-Fatal	Total
With a ShotSpotter Alert	311	1,289	1,600
With ShotSpotter Alert & related call to 911	301	1,229	1,530
With ShotSpotter Alert & no call to 911	10	60	70
YtD 2024 (Jan 1 - Jul 31) Shooting Victims	Fatal	Non-Fatal	Total
With a ShotSpotter Alert	146	687	833
With ShotSpotter Alert & related call to 911	141	656	797
With ShotSpotter Alert & no call to 911	5	31	36
Jan 1, 2023 - Jul 31, 2024) Shooting Victims	Fatal	Non-Fatal	Total
With a ShotSpotter Alert	457	1,976	2,433
With ShotSpotter Alert & related call to 911	442	1,885	2,327
With ShotSpotter Alert & no call to 911	15	91	106

Source: CPD Data Fulfillment and Analysis Section – August 8, 2024



Appendix





#ShotSpotter got hit for 20 rounds.. full auto

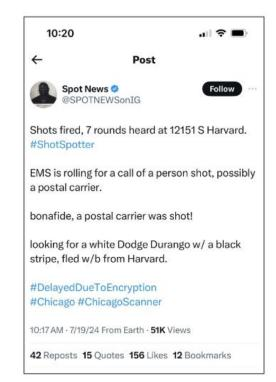


Eliminating #ShotSpotter benefits criminals





#ShotSpotter got hit for 20 rounds.. full auto



7 rounds heard